

Email:

contact@sbel.ma

Numéro Téléphone:

(+212) 525 049 565

(+212) 665 039 556



GTHZ120 / GTHZ170 / GTHZ170C / HZ210AI



The World of Hangcha SINCE 1956

Articulating Booms

This machine has articulation boom which can work across the obstacle. It can carry two people and some tools in the basket. The machine allows you to operate it in limited place with narrow design and small radius turning system. You can operate the machine from basket or base control, so when you want to move it, you do not need to go down the machine. Multi-motion control allows you to operate several actions simultaneously. With this machine, you can do work more efficient and comfortable.



Standard specification

- / Electrical battery traction
- / Negative brakes
- / Lifting brakests
- / Hour meter
- / Warning buzzer in the basket
- / 220V predisposal
- / Voltage indicator
- / Safety manual pump
- / Bus CAN technology
- / Diagnostic help integrated
- / Dual electrical motors
- / No marking tires
- / Anti-roll system
- / Integrated charger

Options

- / Working lights
- / Flashing light(all motion alarm)
- / Buzzer
- / Air predisposal
- / Electrical plug 220V
- / Over-load sensor system





Base control box: the control box can be used to control each action of the device, easy to understand



Tires: foam-filled tires with good off-roa



Basket control box: each action of the device can be controlled through the control box to quickly reach the working area, and the control is simple and easy to understand



the charge time, raise 50% of the life time





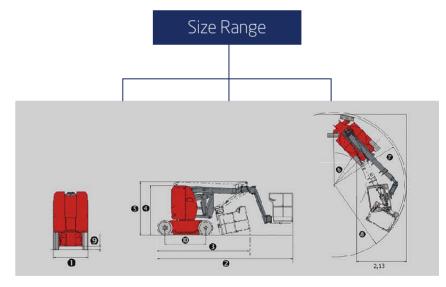
Features

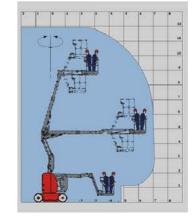
- / Increase the ground clearance to improve passability;
- / This platform is provided with rough terrain tires, which are more suitable for working outside;
- / The driving speed is 6.1km/h.
- / Climbing performance is increased to 30%;
- / Integrated design of motor and reducer. The motor controls the reducer to brake, reducing the impact of braking and improving the user's comfort.
- / Potentiometer is installed on the equipment, so that the left and right wheels have different speed when steering, so the steering is more stable.
- / The drive motor is AC motor.

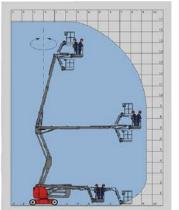


Articulating Booms

1	Manufacturer		HANGCHA GROUP CO.,LTD.		
2	Model		GTHZ120	GTHZ170	GTHZ170C
3	Working height	m	11.95	16.75	16.95
4	Platform height	m	9.95	14.75	14.95
5	Horizontal height	m	7.00	9.43	9.43
6	Up and over height	m	4.77	7.16	7.3
7	Length	m	5.48	6.84	6.9
8	Length (storage)	m	3.74	5.4	5.4
9	Wheel base	m	1.65	2	2
10	Width	m	1.22	1.75	1.75
11	Height	m	1.99	2.09	2.15
12	Height (storage)	m	2.16	2.09	2.15
13	Basket size	m	1.20x0.77	1.20x0.77	1.20x0.77
14	Turning radius inside	m	1.55	2.0	2.0
15	Turning radius outside	m	3.25	4.30	4.30
16	Turning radius outside (basket)	m	3.34	5.6	5.6
17	Ground Clearance	m	0.10	0.15	0.20
18	Capacity	kg	200	200	230
19	Jib movement		±70°	±70°	±70°
20	Basket roration		140°	140°	140°
21	Turret rotation		350°	355°	355°
22	Drive speed	km/h	6.00	4.50	6.10
23	Working speed	km/h	0.60	0.60	0.60
24	Gradeability	%	25%	22%	30%
25	Maxi slope acceptable	%	3° or 5%	3° or 5%	3° or 5%
26	Tires	m	0.60x0.19	0.60x0.19	0.73x0.225
27	Wheel steer		2	2	2
28	Wheel drive		2	2	2
29	Batteries (C5)	V/Ah	300Ah,2x24V	300Ah,2x24V	300Ah,2x24V
30	Weight	kg	6550	7030	7130







GTHZ120 GTHZ170

Your reliable partner for outdoor construction and industrial applications, the Hangcha first rough terrain articulating boom lift with capabilities provides lifting versatility with a combination of up, out and over positioning capabilities.

Safe and reliable

- / Swing shaft design, good off-road performance, keep stable when crossing potholes;
- / Middle arm frame, compact structure, safe and stable.
- / Control system redundancy design, cylinder to the top buffer design, the boom movement is smooth, comfortable operation;
- / All key parts adopt well-known brands in the industry, with high reliability;
- / Four-wheel electromagnetic braking;

Energy saving and efficient

- / Standard lithium iron phosphate battery, energy saving and environmental protection, short charging time, long life;
- / Gravity drop hydraulic system, energy saving, strong endurance;
- / The whole vehicle with ac system, high efficiency;
- / Using proportional valve, stepless speed regulation, fast response, stable operation;
- / Equipped with large size platform and three doors design.

Intelligent

/ Cloud intelligent module, which can realize the remote management of vehicles.

Storage

/ Can be transported by container.



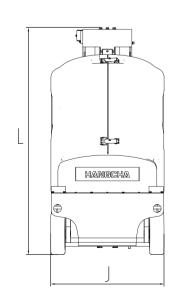
HZ210Al Specification

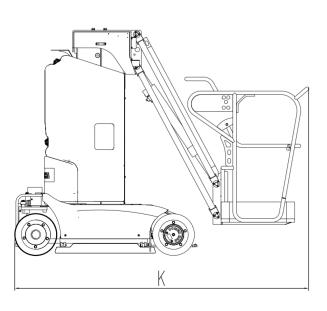
1	Manufacturer	HANGCHA GROUP CO.,LTD.
2	Max. platform height	18.80m
3	Max. working height	20.80m
4	Max. up and over height	8.28m
5	Max.horizontal height	11.45m
6	Max.horizontal working height	11.95m
7	Overall length	8.63m
8	Overall width	2.49m
9	Width(storage, change the tyres for container)	2.3m
10	Overall height	2.43m
11	Wheel base	2.5m
12	Grand clearance	0.31m
13	Platform size	2.2m×0.8m×1.1m
14	Tire	315/55 D20
15	Capacity	255kg(350kg)
16	Operators	2
17	Max. Manual force	400N
18	Max.driving speed (transport mode)	6.1km/h
19	Max. driving speed(working mode)	0.8km/h
20	Mini. turnig radius inside	2.05m
21	Gradeability	40%
22	Max. slope angle	5°
23	Turret rotation	360°continually
24	Tail swing	0.31m
25	Max. wind speed	12.5m/s
26	Basket rotation	180°
27	Jib movement	70°/-60°
28	Wheel drive	4WD×2WS
29	Drive motor	6kW
30	Hydraulic motor	3.3kW
31	Oil tank	60L
32	Lithium battery	48V, 375Ah
33	Electrical system voltage	48V
34	Control system voltage	12V
35	Weight	9300kg
36	Tire load	5000kg

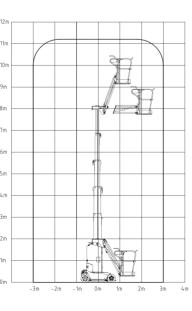


Vertical mast lift Specification

01	Manufacturer		HANGCHA GROUP CO.,LTD.
02	Model		HV110D
03	Maxi.working height	m	11.22
04	Maxi.platform height	m	9.22
05	Up and over height	m	7.89
06	Horizontal height	m	3
07	Jib movement	0	+70 /-60
08	Turret rotation	0	345
09	Capacity	kg	210
10	Maximum number of workers	m	2/1
11	Platform dimensions	m	0.93×0.65
12	Width	m	1
13	Length	m	2.65
14	Height	m	2
15	Turning radius(inside)	m	0.23
16	Turning radius(outside)	m	1.65
17	Ground distance	m	0.06
18	Wheelbase	m	1.22
19	Maxi. Travelling speed	km/h	4.5
20	Mini. Travelling speed	km/h	0.5
21	Maxi slop rating	%	25
22	Maximum allowable inclination	۰	2.5
23	Tyre	mm	381×127
24	Weight	kg	2930
25	Charger	V/A	24/30
26	Battery	V/ah	24/300











Vertical mast lift



Anti-overturning system

/ When the machine raises, this system will open automatically, to protect the machine from overturning while walking at un-leveling ground.

Safety

/ Alloy steel axis, to make sure the safety, reliable and efficient.

Internal charger

/ You can charge the battery directly, do not need to remove it from machine.

The working scope

/ It can go to the working area rapidly trough lifting, lowering, travelling forward and backward, turret turning, etc.

Self-leveling sensor

/ When the degree is more than 2.5°, it will alarm.

The proportional control system

you need.



CAN BUS control system

/ The machine is equipped with CAN BUS control system, it makes the electrical system simple, reliable, easy maintenance and troubleshooting.




Options

- / Basket socket device
- / Work lamp
- / Anti-collision sensor

Standard Specification

- / The proportional joystick
- / The anti-overturning system
- / Easy access
- / Self-propelled
- / No marking tyre
- / 4X2 drive
- / Automatic break
- / Emergency lower system
- / Flashing light
- / Emergency stop system
- / Explosion proof valve
- / Fault diagnosis
- / Self-leveling sensor
- / 345°non-continuous turret turning
- / Buzzar
- / Horn
- / Swing cover







/ Control the speed of traveling, lifting and turret turning as

The turning radios

/ It can work in a very compact area.

LED display

/ Easy for troubleshooting.